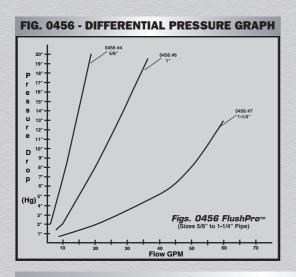
Fig. 0456 - FlushPro™ Marine Engine Flushing & Winterizing Valve Fig. 0457 - FlushPro™ Marine Engine Flushing & Winterizing Kit

CONSTRUCTION:

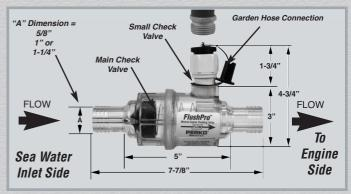
- Polymer
- Stainless Steel Spring
- Available for Standard 5/8", 1" or 1-1/4" Hose Sizes

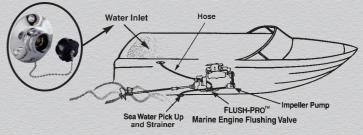
FINALLY! FRESHWATER FLUSHING OF YOUR INBOARD IS AS SIMPLE AS CONNECTING A GARDEN HOSE

- Flush your boat engine safely and easily
- Transparent body allows for visual inspection of water flow
- Durable check valve system activated by water pressure from a garden hose
- Check valve automatically shuts off hull intake when water pressure is applied
- Adapter supplied with FlushPro[™] makes winterizing your boat easy
- Can be used with onboard generators









Hose Fittings and Clamps



Fig. 0457 Kit Includes:

7 Feet Flus

FlushPro™ Valve with Hose Clamps

ORDERING & TECH INFO

Includes	"A" Dimension For Hose Size Inches	Dealer Pkg. 1 Pc.	OEM Bulk Pkg. 5 Pcs.	Ship Wt. Carton Lbs. DP/0EM Bulk Pkg.
Valve	5/8	0456DP4	0456004	1.3/3.5
Valve	1	0456DP6	0456006	1.4/3.6
Valve	1-1/4	0456DP7	0456007	1.5/3.7
Valve & Kit	5/8	0457DP4	0457004	2.9/11.5
Valve & Kit	1	0457DP6	0457006	3.0/11.6
Valve & Kit	1-1/4	0457DP7	0457007	3.1/11.7

